




Message from the President



ON THE COVER

For almost 50 years, **Bigelow Laboratory** scientists have pioneered the use of satellites to study the ocean. A NASA image of the Gulf of Maine shows how the presence of phytoplankton shifts the color of seawater, which scientists can use to measure biological productivity. Learn more about recent advances in satellite oceanography on page 8. Photo: NASA

DESIGN Springtide Studio PRINTING J.S. McCarthy Printers



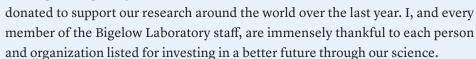


hat an honor to be at Bigelow Laboratory as we celebrate the incredible legacy of this institute's first 50 years and look ahead to the coming decades!

Bigelow Laboratory was designed from the ground up by scientists to supercharge ocean discoveries, solutions, and inspiration. And what a success it has been! Over the last 50 years, the institute's unique approach has

produced exceptional science and impactful innovations a sliver of which is described on the pages to come (beginning on page 2). From nurturing the birth of satellite oceanography to unlocking the genetic potential of the ocean with single cell genomics, Bigelow Laboratory has had enormous influence on what is known about the ocean and how scientists study it.

And that influence continues to grow. On page 16, you'll find our latest Impact Report, which shares a glimpse of the recent progress our researchers have made. That work was only possible with the help of supporters like you. Following the Impact Report, you'll find a list of all those who have



With the help of our generous donors, we're working hard each day to understand the foundation of global ocean health, the ways that climate change is challenging it, and the incredible potential of the ocean to support a healthy planet and society. We're applying all we learn to develop urgently needed solutions, and we're inspiring the next generation of scientists by embedding them in our research.

And we are only getting started! As our staff and state-of-the-art laboratory continue to grow, Bigelow Laboratory is headed into its next 50 years poised for even greater success — and we're so glad you'll be part of it.

DEBORAH A. BRONK, Ph.D.

reparch a. Bronk

CONTENTS

Next 50: Celebrating the Past. Solving for the Future.

16

Impact Report 2023

20

Thanks to our Donors

24

Science Snap

25

Café Sci 2024



complexity of larval lobsters at four different stages of development. Senior Research Scientist David Fields studies how lobster larvae are responding to climate change and ocean acidification at a developmental and genetic level critical knowledge to support this iconic species and fishery.

Photo: Jesica Waller

oaded with ambition and science equipment, a small research vessel called the Bigelow arrived in Boothbay Harbor 50 years ago. In the decades since, Bigelow Laboratory's bold and creative approach to science has transformed our independent nonprofit from a scrappy startup to a world-renowned hub of ocean science.

While many things have changed, the ideas that guided our founders still shape us today. We hold true to our unique approach to research and our focus on the key marine species that form the foundation of global ocean health. Our guiding beliefs have enabled a rich history of excellence and innovation, and they continue to drive our science and solutions to some of our planet's most pressing challenges.






Celebrating the Past. Solving for the Future.

Over the next several pages, we'll look back at Bigelow Laboratory's history of innovation and how we're building on those successes to shape a better future. We can only cover a small fraction of the work that's been done, but we hope this historical journey provides you with fresh insights into our mission and the unique approach that continues to power our global impact.

We look forward to celebrating all we've accomplished with your help throughout this year — and looking ahead to the world we're working to create over the next 50!



1970s A New Era of Ocean Discovery

n the summer of 1974, a small vessel, outfitted for scientific research, docked at McKown Point in West Boothbay Harbor, Maine. It was the beginning of Bigelow Laboratory for Ocean Sciences — founded by Charles and Clarice Yentsch and named for Henry Bryant Bigelow, whose early scientific observations in the Gulf of Maine established him as one of the founders of modern oceanography.

The new institute was envisioned as an independent collaboration of creative researchers. The founders sought to break down traditional barriers to discovery, prioritize research above all else, and foster interdisciplinary collaboration. Scientists were encouraged to study the ocean as a coherent unit and from many different perspectives — in line with the philosophy of Henry Bigelow.

GUIDING BELIEF #1

We believe that independence leads to innovation.

From the beginning, scientists hosted open houses and public lectures to share their work with a broader audience, and they organized a visiting scientist program and an in-house seminar series to share methods and encourage collaboration.

These formative years would shape the laboratory's focus and approach throughout the coming decades, as would the institute's close relationship with the state. Not only did the State of Maine offer an endowment to help the new institute get on its feet, they also leased the land that the institute would occupy for almost 40 years. Until 2012, Bigelow Laboratory adjoined the Department of Marine Resources facilities in West Boothbay Harbor. This facilitated a long-standing collaboration between the two entities on the monitoring of harmful algal blooms and shellfish biotoxins that continues to this day.


In 1974, there were 12 scientists and support staff working at McKown Point. Within just two years, the laboratory was up to 17 scientists, 12 research assistants, and nine administrative and technical staff. By the third year, annual funding exceeded a million dollars, a five-fold increase from the first year.




TOP Charles and Clarice Yentsch, the scientists who founded Bigelow Laboratory in 1974, pose together at a later date. **ABOVE RIGHT** The original Bigelow Laboratory facilities on McKown Point in West Boothbay Harbor (photo: Robert Mitchell). **CIRCLE** Jeff Brown works on the old Bigelow Laboratory research vessel.

TOP NASA scientists install early ocean color instruments in 1978 on the *Nimbus-7* satellite, for which Charles Yentsch was on the scientific team (*photo: NASA*).

MIDDLE A model of the Coastal Zone Color Scanner, the first satellite instrument devoted to the measurement of ocean color, which was integrated into the Nimbus-7 (photo: NASA). BOTTOM Betty and Pat Jackson, the first major donors of Bigelow Laboratory in the 1970s, donated waterfront acreage in Southport when financial insecurity threatened to close the original location in West Boothbay Harbor.









INNOVATION INSIGHT

A MODEL FOR NIMBLE SCIENCE

BY BARNEY BALCH, Senior Research Scientist Emeritus

To understand Bigelow Laboratory's first 50 years, one needs to know about the founders, Charles and Clarice Yentsch. I met the Yentsches as a pimply-faced 14-year-old in 1972. I didn't understand much about marine science at that age, but I could appreciate Charlie's and Clarice's can-do attitudes, charisma, and ability to think outside the box.

Before Bigelow Laboratory existed, the Yentsches arrived in Gloucester in 1970 to start the University of Massachusetts Marine Station. They landed at a laboratory completely unready for occupancy. But that didn't deter them; they found an unoccupied church and clamped sheets of plywood to the pews to use as lab benches. That spirit of resourcefulness prevailed again a few years later when the Yentsches had the foresight to negotiate one-dollar annual rent on a vacated federal lab in West Boothbay Harbor, Maine. They named their new institute after a pioneering founder of modern oceanography, Henry Bryant Bigelow.

They understood that people are an institution's greatest asset. For subsequent decades, they lured the best minds in the business. From the beginning, Bigelow Laboratory had a laser-like focus, studying the base of the marine food web on which all life in the sea depends, from the scale of single viruses to entire ocean basins. Yes, funding was not always rosy, and there were tough times. But the institute has constantly and nimbly evolved to stay on the cutting edge.

We're now in a time where our research targets topics as diverse as environmental DNA of marine ecosystems to decadal-scale climate change of the global ocean. Some of our scientists are even asking questions about other ocean worlds within our solar system, a truly exciting, expansive, and daunting challenge — and a remarkable transformation from scrappy plywood lab benches a half century ago! Here's to the next 50 years of Bigelow Laboratory for Ocean Sciences! Long may it thrive!

CAFÉ

Learn more from Dr. Balch on July 16. See page 25 for details.

4 TRANSECT SUMMER 2024 BIGELOW LABORATORY FOR OCEAN SCIENCES 5



1980s

Global Reputation in Innovation

hroughout the 1980s, the institute's reputation continued to grow. Bigelow Laboratory scientists were active participants in the Joint Global Ocean Flux Study, an international initiative to study the impacts of increased atmospheric carbon dioxide concentrations. They established a new remote sensing facility to expand the use of satellite imagery in oceanography and continued to work with the Department of Marine Resources to monitor the Gulf of Maine. All the while, the institute strengthened its science funding and outreach with its first development and communications director and a new membership-based program to recruit supporters.

One of the most important advancements of the decade, which helped stabilize the institute's funding and secure its position in the field, was the establishment of two

GUIDING BELIEF #2

We believe there is transformational opportunity hidden at the base of the ocean food web.



Discovery Centers that made research resources available across the institute and to scientists around the world.

In 1980, scientists recommended the creation of a national collection of marine phytoplankton. Initially housed at Woods Hole Oceanographic Institution, it moved to Bigelow Laboratory in 1981. By the end of the decade, the collection — now known as the National Center for Marine Algae and Microbiota — had tripled in size.

Meanwhile, in 1983, the institute launched its new flow cytometry center to apply a laser-based technology, adapted by Bigelow Laboratory scientists from the biomedical field, to study individual single-celled organisms. From the beginning, the center's team organized workshops to educate scientists around the world on the technology and create new applications, such the FlowCam that combined flow cytometry with image analysis to accelerate breakthrough research.

from left, top row). LEFT Elin Haugen runs samples aboard the


schooner Bowdoin



LEFT Kim Knowlton collects data aboard the R/V Cape Henlopen. **BELOW** Staff work on the Center for Culture of Marine Phytoplankton building, located in the old Bigelow Laboratory dock house.

CIRCLE Beth Langdon and Peter Williams work at the bench.







INNOVATION INSIGHT

FLOW CYTOMETRY

BY NICOLE POULTON, Senior Research Scientist, Director of the Center for Aquatic Cytometry

A drop of seawater can contain a million microscopic organisms. Sorting them all can be a huge obstacle to studying them. Flow cytometry is a method that allows scientists to detect microbes and other small particles in water using laser light. Bigelow Laboratory was one of the first places to examine, count, and study phytoplankton using the tool. Co-founder Clarice Yentsch championed its use and established the first center dedicated to flow cytometry for aquatic sciences, creating a multitude of research directions and opportunities. One early advancement made possible by flow cytometry, for example, was the discovery of a bacterium known as *Prochlorococcus* — the planet's smallest and most abundant photosynthetic organism, which produces about 20 percent of the oxygen we

Bigelow Laboratory's approach to science has always been exploratory, allowing scientists to think "outside the box" when it comes to these innovative technologies. Prior to the use of flow cytometry, microscopy was the only way of counting and identifying microscopic marine organisms. Scientists here later merged microscopy and flow cytometry into a single instrument, developing one of the first imaging flow cytometers. Known as the FlowCam, this instrument is now produced by a spin-off company and widely used in aquatic laboratories around the world.

Flow cytometry is constantly advancing, and the impact and applications of the field continue to grow. Most recently, I'm working with colleagues in industry and at Bigelow Laboratory to use flow cytometry to image, sort, and isolate aquatic organisms for downstream analysis. I'm also working with partners at other institutions to develop a tool for counting and measuring even the smallest types of microplastics.

As I look ahead to the coming decades, I think the cutting-edge work of Bigelow Laboratory on flow cytometry will continue to accelerate science and the insights it provides about our world.

Learn more from Dr. Poulton on July 23. See page 25 for details.



19905 Expanded Mission, **Renewed Vision**

he early 1990s was a time of uncertainty in terms of the future of science — at Bigelow Laboratory and across the country. By the end of the decade, though, as Bigelow Laboratory celebrated its 25th anniversary and the world celebrated the "International Year of the Ocean," the future was looking as bright as ever.

Education became a greater priority in the 1990s. The institute established the BLOOM program for Maine high school students and created scholarships to enable high school and undergraduate students to participate in Bigelow Laboratory research. In 1994, the institute partnered with the University of New England, developing a marine science curriculum that sparked collaborative research and increased mentorship and teaching opportunities.

But research continued to be the institute's focus and to grow. Congress designated Bigelow Laboratory's collection of algae a national center, establishing it as the

GUIDING BELIEF #3

We believe in bold research and big thinking.




TOP Staff gather for a celebration of the institute's 25th anniversary. ABOVE LEFT The inaugural class of Bigelow Laboratory's high school program, which would later be renamed Keller BLOOM, arrive in 1990, ABOVE RIGHT Scientists working with Dave Phinney and Barney Balch, far right, pose on the R/V Delaware II in 1999. CIRCLE Terri Cucci works in the field with undergraduate students.

country's official repository for phytoplankton. Bigelow Laboratory scientists also led a Nature Conservancyfunded ecosystem research project that was the largest privately funded marine research program in Maine's history to that point.

The institute's pioneering work using satellite technology to study the ocean also advanced in leaps and bounds. Scientists led the development of an educational program in schools that used this remote sensing data. They applied satellite imagery to study pollution and track the movement of toxic sediment from the Kennebec River into the Gulf of Maine. And they advised NASA when, in 1997, the agency launched its new SeaWiFS ocean color satellite. The information coming from the satellite, and the need to validate its data with on-thewater measurements, sparked the genesis of the Gulf of Maine North Atlantic Time Series at Bigelow Laboratory, which continues to provide insight on this rapidly changing body of water today.









TOP Dave Drapeau and Lisa Graziano work on an oceanographic instrument. MIDDLE Janet Campbell, who helped develop a program to teach regional high school students using satellite imagery of the Gulf of Maine, works in the lab. **BOTTOM** Paty Matrai teaches University of New England undergraduates.



INNOVATION INSIGHT

SATELLITE OCEANOGRAPHY

BY CATHERINE MITCHELL, Senior Research Scientist

colleague once told me, "You think about the ocean from way up here," indicating with his hand above his head. That may seem like an unusual perspective for someone at an institute focused on some of the smallest lifeforms in the ocean, but he was right. Ocean color satellites have transformed the way we look at our oceans. They can give us a daily view of the whole globe, something unachievable by other methods, and have revealed many surprises about our planet.

The first ocean color satellite was launched in 1978, thanks in part to the pioneering work of Bigelow Laboratory's co-founder, Charles Yentsch, and his colleagues. Microscopic plant and animal life can affect the color of seawater, which they surmised would be visible from space. They convinced NASA this was worth spending money on — and launched a revolution in oceanography.

In 1998, Bigelow Laboratory initiated the Gulf of Maine North Atlantic Time Series, on-the-water fieldwork that has enabled important advances in the field and helped NASA validate their measurements. The program, which I recently took over management of, uses its unparalleled data set to reveal how the base of the food web is changing in the Gulf of Maine.

Building on almost 50 years of satellite oceanography innovation, our research agenda is more ambitious than ever as we find new ways to leverage observations from "way up here." We're developing new algorithms to interpret satellite data and translate it into meaningful biological information. We're using ocean color to track long-term changes across the Gulf of Maine and the whole planet. And scientists at Bigelow Laboratory are using satellites for ocean forecasts.

Just this year, NASA launched a new ocean color satellite, PACE, which will monitor the oceans in more detail than ever before. We'll continue to be out in the Gulf of Maine, collecting data in support of the new satellite and all the exciting insights it will reveal over the coming years.

Learn more from Dr. Mitchell on August 6. See page 25 for details.

TRANSECT SUMMER 2024 BIGELOW LABORATORY FOR OCEAN SCIENCES 9



2000s A Foundation for the Future

t the turn of the century, Bigelow Laboratory was pushing the boundaries of ocean science around the world. Scientists continued to advance fundamental research — studying everything from the role of viruses in global biogeochemical cycles to the evolutionary history of marine organisms — and they began to grapple with the growing challenge of climate change.

Bigelow Laboratory researchers studied ocean acidification in Patagonia and nutrient pollution in the Arctic. They explored ocean "deserts" in the South Atlantic and monitored abrupt climate change impacts in the Arabian Sea. Back on the Maine coast, grants from NASA and the NSF allowed scientists to apply remote sensing to detect harmful algal blooms.

The new millennium was also a time of growth more

GUIDING BELIEF #4

We believe that the most important discoveries for our planet's future require working at the intersection of disciplines.



literally. The institute purchased 67 acres in nearby East Boothbay to begin its most significant physical expansion to date. The summer lecture series expanded into a more regular event, attracting hundreds of attendees each summer to evening science talks. The institute also formed a broad academic partnership with Colby College and, at the end of the decade, officially became a site for the NSFfunded Research Experience for Undergraduate program.

One of the most significant expansions was the creation of a new Single Cell Genomics Center in 2009. Capitalizing on the institute's expertise in flow cytometry and in sharing research capabilities through its Discovery Centers, SCGC became the only center of its kind in the world. Since its founding, SCGC has helped pioneer new technology in genomics and bioinformatics, helping illuminate the diversity and importance of microscopic marine life.



TOP David Fields, left, and Steven Shema examine their experimental flume used to understand the relationship between the physical and biological properties of the Gulf of Maine (photo: Dennis Griggs). ABOVE Ramunas Stepanauskas works on the development of single cell genetics techniques that would lead to the creation of SCGC in 2009. LEFT Barney Balch, right, engages with visitors at the annual open house in 2008.

TOP Rick Wahle looks at specimens after diving in the Gulf of Maine. MIDDLE Nicole Poulton, center, teaches Keller BLOOM high school students in 2005, the year she took over directorship of the program. BOTTOM Henry, the autonomous glider named in honor of Henry Bryant Bigelow, launches for its inaugural mission crossing the Gulf of Maine in August 2008 (photo: Greg Bernard). CIRCLE Joaquim Goés looks at data from a NASA-funded project to measure the effects of climate change on marine life in the Arabian Sea.









INNOVATION INSIGHT

SINGLE CELL GENOMICS

BY RAMUNAS STEPANAUSKAS, Senior Research Scientist, Director of the Single Cell Genomics Center


A lthough invisible to the naked eye, the microbes I study are so numerous and diverse that they play major roles in the uptake of atmospheric carbon dioxide, soil fertility, plant and animal health, and countless aspects of the modern bioeconomy. However, only a tiny fraction of the planet's microbial diversity is amenable to cultivation, a necessity for traditional research techniques. Bigelow Laboratory's Single Cell Genomics Center was founded in 2009, becoming the world's first facility for studying DNA in individual microbial cells. Using technology pioneered by our scientists, SCGC has unlocked the biological blueprints of individual microbes, without the need for cultivation.

One of SCGC's early successes was the recovery of genome sequences from "microbial dark matter" — the major branches on the tree of life that previously lacked any biological information. SCGC has also contributed to the discovery of processes that impact global carbon cycles, chemicals that may have medical applications, and even microbial inhabitants of NASA's spacecrafts. SCGC's services are available to the global scientific community and have been used by over 100 organizations and companies on six continents.

Bigelow Laboratory's collaborative ethos, focus on transformative research, and efficient model have been significant in the success of this unique center. SCGC is constantly evolving, forging new partnerships and pushing the limits of technology to address vexing scientific questions. For example, we're currently developing methods to link microbes' genetic code to their corresponding biological features, such as rates of metabolic activities, at the scale of individual cells. Understanding this essential link has long evaded science, and I'm excited to be a part of this important step.

In the future, we hope to make this technology cheaper and more scalable, so that it can be applied to an even broader range of scientific questions. There's so much it can reveal about Earth's biota, and perhaps even contribute to the search for life on other planets.

Learn more from Dr. Stepanauskas on July 30. See page 25 for details.



2010s **Transformative Growth in Impact**

n 2012, Bigelow Laboratory officially moved from its original location at McKown Point to its new home in East Boothbay. The state-of-the-art laboratory was the first scientific research facility in Maine to achieve LEED Platinum certification for green building construction.

The new laboratory enabled the institute to dramatically expand its portfolio of foundational research and educational programs. Within just a few years, the staff size doubled and grew the breadth and depth of expertise at Bigelow Laboratory. New research began in ecosystems from the deep sea to coral reefs, and focused on marine life from viruses to larval lobsters. This growth also allowed the institute to expand ties with industry and other partners to explore new applications of research through innovative Impact Centers.

GUIDING BELIEF #5

We believe that science must be nimble and responsive to serve the pressing needs of modern society.



In 2014, the FDA approved Bigelow Laboratory as the first in the nation to use an advanced, quantitative testing method to detect algal toxins in shellfish. This greatly enhanced the monitoring work that had been done in collaboration with Maine's Department of Marine Resources for decades, and it made widely accessible a new and more precise approach to biotoxin testing.

The campus expanded further as the decade went on. In 2016, a research greenhouse was built to support the development of sustainable, algae-based products with industrial partners. A new residence hall opened the following year to house up to 32 students, as well as visiting scientists in adjoining apartments. It was named in honor of Graham Shimmield, Bigelow Laboratory's executive director who drove the campus development throughout most of this decade and passed away before the residence hall was complete.



TOP Steve Archer, right, works with fellow researchers to transform scientists' understanding of the changing arctic as part of the MOSAiC expedition, an interdisciplinary project with more than 300 scientists that Archer helped lead (photo: Esther Horvath). ABOVE The inaugural NSF-funded REU intern class at Bigelow Laboratory pose with their mentors in 2010 (photo: Dennis Griggs). LEFT Graham Shimmield, left, and Colby College President Bro Adams launch the new partnership between Bigelow Laboratory and Colby College in 2010 (photo: Dennis Griggs).

TOP Beth Orcutt presents at the Café Sci series in 2018 about her efforts to study the impacts of deep-sea mining. MIDDLE Keller BLOOM students board the Snowgoose III for a day of field research in May 2010 (photo: Greg Bernard). BOTTOM Dash Masland works in the Single Cell Genomics Center studying how deep-sea bacteria get the energy they need (photo: Dennis Griggs).









INNOVATION INSIGHT

IMPACT CENTERS

BY NICHOLE PRICE, Senior Research Scientist, Director of the Center for Seafood Solutions

Partnership event in May 2015, engaging members of the growing Maine aquaculture industry to share our science capabilities and brainstorm how our resources

It was exciting to see all the opportunities to put our science to work solving problems, but it was also eve opening. There were clearly many data-driven needs but limited financial resources. At the same time, funding agencies were starting to demand more quantifiable metrics of direct impacts to procure research funding. From these two pressures, our Impact Centers were born.

Bigelow Laboratory's Impact Center model weds cutting-edge science capacity with industry, community, or policymaker needs. This unique approach enables us to tackle more applied challenges while expanding Bigelow Laboratory's reach. The Center for Seafood Solutions I direct, for example, engages with industry to identify opportunities and obstacles in need of science-based solutions. It enables us to collaboratively seek funding with an array of partners, bring in new research disciplines, and unite scientists across Bigelow Laboratory to work toward a shared vision.

From rural Maine up to a global scale, our Impact Centers are tackling important issues around food and socioeconomic security, climate change preparedness, water quality, and greenhouse gas emissions reductions and capture. Our research is grounded in pragmatic solutions — including safety and feasibility for the people implementing them, as well as profitability for potential investors.

Leading an Impact Center provides an ever-evolving opportunity to contribute to real-world solutions, which has been a uniquely challenging and rewarding experience in my career. Our Impact Centers have proven to be an essential complement to Bigelow Laboratory's excellence in foundational science and to our efforts to improve the future of our rapidly changing world. I can't wait to see the solutions that emerge from this addition to our scientific model.



2020s and Beyond Onward Toward the Next 50

lobal challenges driven by the pandemic and climate change brought new obstacles and urgency to Bigelow Laboratory's mission as the institute headed toward its 50th anniversary. But they also served to highlight the resiliency of Bigelow Laboratory's unique approach — and the hope and opportunity its science reveals in the ocean.

The institute's staff of 120, including five recently hired senior research scientists, continue to advance fundamental understanding of the ocean's role in global processes and pursue solutions to pressing challenges. The 2020s have brought rapid acceleration of research around the development of climate mitigation products from algae, the removal of carbon dioxide from the atmosphere, and the understanding of deep-sea ecosystems to

"Over the next 50 years, we will unlock the ocean's potential to bring about a better future for all life on our planet."

- DEBORAH BRONK, PRESIDENT AND CEO



inform decision-making on emerging industries.

Researchers also continue to expand the applications of their science to pressing issues through the recently launched Tandy Center for Ocean Forecasting, Center for Algal Innovations, Water Health and Humans Initiative, and testing services for PFAS pollutants. A snapshot of some of the progress made over the last year can be found in our annual Impact Report on page 16.

Currently, Bigelow Laboratory is also undergoing another major physical expansion — made possible through federal support and an ongoing fundraising effort. A new 25,000-square-foot center for ocean education and innovation will increase the laboratory's footprint by more than 40% when it opens in 2025, and it will help transform the institute's inspirational education and solutions-focused science over the next 50 years.



TOP A rendering shows the forthcoming center for ocean education and innovation, which will expand the institute's education and solutions-focused work. CIRCLE Gabriella lacono works on a large, multi-institutional project designing an algae-based feed supplement for cows to address methane emissions (photo: Colby College). ABOVE The 48-foot R/V Bowditch was donated by Middlebury College in 2022 and has enabled new educational and research opportunities. LEFT Doug Rasher, whose lab is using environmental DNA to track the movement of species in response to climate change, dives to survey kelp forests off Maine's coast.







TOP The two-story "Majestic Fragility" art installation hangs at Bigelow Laboratory in 2021, expanding the institute's creative approaches to sharing its science. MIDDLE David Fields trains students during the Sea Change Semester, an educational program that offers undergraduates a semester-long, immersive experience in ocean science. BOTTOM Sunny Pinkham and Dave Drapeau continue to monitor the Gulf of Maine using autonomous gliders during the Covid-19 crisis.



INNOVATION INSIGHT

OCEAN OF OPPORTUNITY

BY DEBORAH BRONK, President and CEO

The defining event of the early 2020s was the global pandemic, which sent the world into lockdown and changed how we live and work in fundamental ways. But that crisis also strengthened my belief in the Bigelow Laboratory model as a nimble, independent institute that can turn on a dime — because we did! Throughout it all, we adapted to keep our staff safe and our science moving forward.

With the pandemic behind us, we begin work this summer to build our next strategic plan. Fortunately, the last 50 remarkable years have given us a solid foundation to build on!

We're developing this vision for our future within the context of major global challenges. The U.S. oceanographic community has been losing ground to other countries making huge investments, and the world is grappling with an increasingly apparent climate crisis. The 10 warmest years in the modern record are all in the last decade, and many marine ecosystems and coastal communities are struggling.

However, we find something surprising when we study the ocean closely — hope! The ocean holds incredible unseen potential to feed our planet, regulate our climate, and power our economy. The opportunities are there, and I know our science will unlock them.

Bigelow Laboratory's approach offers insights into how the scientific community can adapt and become more resilient in this changing landscape. We run lean. We move fast. And we work creatively and collaboratively to a degree I've not seen elsewhere throughout my career. While we've grown into a state-of-the-art leader in ocean science, we're still guided by the principles that made our scrappy startup so successful.

As we look ahead to the coming decades, I know we'll continue to do what Bigelow Laboratory does best — generate innovative ways to accelerate the pace of research, answer foundational questions that inspire the next generation, and leverage the ocean as a source of solutions. We may have been around for 50 years, but we are only getting started!

14 TRANSECT SUMMER 2024 BIGELOW LABORATORY FOR OCEAN SCIENCES 15

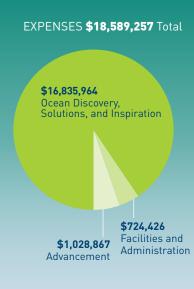
From rising seas to shifting food webs, our planet has undergone dramatic changes over the last 50 years.

Throughout this time, Bigelow Laboratory has advanced the leading edge of ocean science through our discoveries and through innovative technologies we've developed and shared with the world.

We hope you enjoy this look back at how our bold science has led the way to a brighter future during the last year.

2023 FINANCIALS JULY 1, 2022 - JUNE 30, 2023



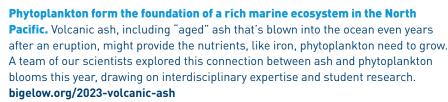


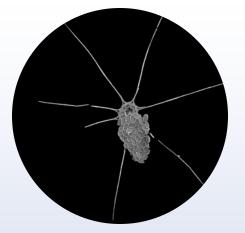


Ocean Health and **Function**

We reveal how the ocean works and how to better care for our planet.







Some organisms can switch between photosynthesis and other methods of getting energy and nutrients, and we now know these mixotrophs are much more common in the ocean than **once thought.** Several of our scientists published research last year on mixotrophy, illuminating the molecular basis of the phenomenon and how it may make organisms more resilient to changing conditions.

bigelow.org/2023-mixotrophy



been developed, but scientists still don't have a good grasp of how these complex pollutants impact ecosystems. Our researchers recently launched ambitious and collaborative research to understand the prevalence and fate of PFAS in coastal environments and to increase access to testing services in Maine. bigelow.org/2023-pfas



Viruses play an essential role in the ecology and evolution of microbial

life. Last year, our scientists discovered the first evidence of "giant," double-stranded DNA viruses that may be infecting fungi in the deep ocean crust. Their results open up a whole suite of new questions on the role of viruses in biogeochemical cycling in this extreme environment.

bigelow.org/2023-giant-viruses



As warming temperatures become the norm across the world's ocean, marine animals are likely to become more vulnerable to disease. Our scientists are using diverse methods, in collaboration with resource managers, to understand the potential impact of different marine pathogens on ecosystems and fisheries, including new work on epizootic shell disease in the Gulf of Maine's lobsters. bigelow.org/2023-marine-disease



As carbon dioxide continues to increase in the ocean, its waters are becoming more acidic — and many marine species are struggling to adapt. However, new research published by one of our scientists last year showed that ocean acidification may actually support the growth of one species of copepod that's a vital food source in the North Atlantic, highlighting the complex impacts of climate change on ocean health.

bigelow.org/2023-ocean-acidity

Our Changing **Planet**

We focus on key species to predict, combat, and adapt to climate change.

Bigelow Laboratory works closely with community groups, tribal organizations, and local government partners to create resilient communities and ecosystems.

Last year, our researchers began a collaboration with tribal communities in northern Maine to apply advanced techniques like environmental DNA to monitor the impacts of dam removal in the light of rapidly changing conditions.

bigelow.org/2023-local-science



Climate change and warming ocean temperatures are reshaping the distribution of species in the ocean.

Supported by a cohort of student scientists, our researchers are using cutting-edge techniques and developing new tools to track the movements of marine species, like white sharks, in the Gulf of Maine and forecast where they might appear in the future.

bigelow.org/2023-white-sharks





Blue mussels in the Gulf of Maine have declined significantly in recent years, making it difficult for aquaculture farmers to collect the young larvae they need. Our researchers recently began developing innovative technologies to detect and quantify the abundance of blue mussel larvae that will eventually lead to the creation of user-friendly, field-ready toolkits for mussel farmers.


bigelow.org/2023-larval-mussels



Single-celled organisms shape food webs and nutrient cycling in most ecosystems, including the ocean. For 15 years, Bigelow Laboratory's Single Cell Genomics Center has pioneered technology to unlock the DNA of individual cells. That expertise enabled recent scientific advances that include linking genes to the activity rates of microbes and building a genomic atlas of ocean microbial life. bigelow.org/2023-single-cells

The Ocean's **Potential**

We develop the tools needed to unlock the opportunity of the ocean.




Microplastics are ubiquitous in marine and inland waters around the world.

Last year, our scientists created a new analytical method that creatively combines different specialized techniques to characterize and count some of the smallest varieties of microplastics in water. It's a critical step to understanding the persistence and impact of different kinds of plastic in the environment. bigelow.org/2023-microplastics

Fertilizing the ocean with iron to spur phytoplankton growth is one strategy that's been considered to help remove excess carbon dioxide from the atmosphere. Our scientists published research last year, though, that showed that iron fertilization could negatively affect far off marine ecosystems. These findings highlight the critical need for more research into both the benefits and unintended consequences of marine carbon dioxide removal.

bigelow.org/2023-iron-fertilization



GIVING OUR SINCERE THANKS

Bigelow Laboratory is an independent, nonprofit institute. Our impact is only possible with the help of our community of supporters. Their generosity fuels our discoveries, powers our solutions, and enables us to inspire the next generation of ocean leaders.

The following list honors donors between April 23, 2023 – May 29, 2024. Deceased donors are noted with a caret (^). Those who have named Bigelow Laboratory in their estate plans are noted with an asterisk (*). Sustaining members who make a recurring gift are noted with a double asterisk (**).

COUNCIL MEMBERS We are immensely grateful to these donors, whose exceptional generosity has advanced our mission during the last year.

Howard Adams Jessie and Nick Alberding Charles and Donna Bagley Joshua and Anita Bekenstein Alan and Wendy Korjeff Bellows* Liz and David Bengis Mariann and Jonathan Bigelow Thomas and Sonia Bissell Stewart and Nancy Bither Pete Bixler Dr. Joceline Boucher Louise Bowditch* Renée and Scott Bowie Nancy and Stephen Bright Dr. Deborah A. Bronk Alexander and Anne Buck Bill and Barbara Burgess Christopher and Kimberley Byrd Keith and Maria Canning Estate of Donna Lee Chenev* H. Lawrence Clark

The Comer Foundation Fund

Consiali Construction Co., Inc

Patricia and Thomas Cotter

Andrew and Kathryn Davis The Shelby Cullom Davis David W. Ellis and Marion S. Ellis* Marion T. Flores Christopher and Jane Flower* Dana and Mark Foster Joseph M. Furey and Cynthia Ann Raposo Kristina Gjerde and Adam de Sola Pool Jon and Sue Greenlee H M Payson Randall and Mary Hack Kim Hamilton Peter and Jocelyn Handy Ina and Lewis Heafitz Robert and Margery Healing* Alexandra and John Herger The Hildreth Family Edward and Melanie Hodgdon* Marion and Mark Howard Indian Paintbrush Foundation James L. Jaeger

Sarah Jeffords Russell and Mary Jeppesen Mr James I Joslin Margaret and Anthony Kotin Jeffrey and Ella Long Jane C. MacElree Stephen L. Malcom Arthur and Elizabeth Martinez Dr. Mark Mason Clement and Linda McGillicuddy Dvke Messler Carol and Gino Nalli Chris and Jim Newton Helen Norton Dr. Beth N. Orcutt* David and Mary Otto Palmer Walbridge Foundation Penny C. Paquette Herbert and Harriet Paris JoAnne Platt Dwight and Kirsten Poler Abby D. Pratt Bruce and Linda Rasher

Dana and Martha Robes

Ronald Ross Louis and Honor Sage* Schacknow Family Foundation, Inc. Gary Shaw and Susan Steele Estate of Peter Llewellyn Sheldon* Chet and Evelyn Shuman The Snider Foundation Mary M. Spencer Barbara K Sweet Emily Tagliabue Rockefeller Drew Tagliabue Paul and Chandler Tagliabue Susie and Marty Tendler Anna Marie and John E. Thron Peter P. Twining Karen and Stuart Watson Estelle Weedon Tracy White and Wilson Wilde Family Foundation Drs. Wendy J. Wolf and Mary B. Neal* Philip Yasinski and Janet Reingold* Robert C. Young, MD

INDIVIDUALS Anonymous (8)

Thorkild Aarup John and Nancy Abbott Dr. Mark R. Abbott Nancy Adam Bud Going and Kelly Adams Nancy Adams Phoebe Adams The Justin & Rachael Alfond Fund at the Maine Community Foundation John and Barbara Allan Walter and Ann Allan Tom and Diana Allen James and Carol Allison Laura E. Allison William C. Allison IV

Thomas and Mary Amory Larry and Janie Andersor Caroline Andrews and David Zuk Anne and Peter Angevine Louis and Chandra Appell Ann L. Armstrong Bob and Judy Armstrong May Aung Elizabeth Bagonzi The Bailey Family Madge Baker Patricia S. Baker Thomas Balch Dr. William M. Balch Bay and Nick Bancroft Patience and Alan Banister Timothy Barberich and Eileen Gebrian

Randy and Kimberly Jeffery

llene and Paul Barr Sally Barter Karen Bartholomew Ed and Mary Bartlett Galen L. Beale James R. Beale Georgia G. Beauchemin Andrew and Jessica Reehe Judy and David Beebe Nancy and Michael Beebe Regina and Charles Beglev Alex Bennett and Brooksley Born Jim Bennett Richard and Betsy Benz Pat Berger Barbara and Michael Bernstein Chris Berry

John F. Berry CPA Mary A. Bickerstaff and Brian L. Whitney Mary Bigelow and Russell Barber Elizabeth and Thomas Bishop Susan L. Bladden Merritt and Martha Blakeslee William and Susan Blethen Mary Bloch Carol Ervin and Bailey Bolen Dan Bookham and Jessie Davis Peter B. Bowman Katherine Bradley and Matt McCracken Trudy and James Briggs Rita and Raymond Bromark Loretta M. Bronk David and Anne Brooks Philip A. Brooks

Priscilla Brooks and John Wigglesworth Nancy and Franklin Brown Ellen Browning Sarah Bower Bua Kathrvn M. Bugbee Joyce and David Bukaty Robert W. Burgess Kelly Busby Samuel and Claire Cabot Sam and Mariah Calagione Nala Cardillo Virginia Carr Jeffrey Casey** Amy Celentano David and Catherine Chaffin Janet R. Chamberlain Melanie Chang John Chapman** Laura and Phil Chapman Harry and Mary Ann Charlston Ms. Mary M. Chatterton Jane and Robert Chesebro Jr. Dr. Sallie W. Chisholm Peter and Gail Cinelli Len Clarke Dick Cleveland and Betsy Evans Frederic M. and Barbara Clifford David and Margaret Coit Linda and John Coleman James R. Coles Patricia C. Colhoun Capt. Bradford L. Collins W. Robert and Carolyn Connor Torrey M. Cooke Anne Copeland and James Womack Lee Corbin** Susan and Bob Corbin Admiral John H Corson and Karen F Weiss-Corson John P. Cotton Paul and Louise Cowan Holly and Rory Cowan Leanne Cowley and Steven Galante Margaret and Thomas Creamer Robert E. Crink Darlene Trew Crist Terry and Kathleen Cucci Margaret and Dick Curran Dr. Tilden J. Curry Katie Curtis Jennifer R. Cutshall Fred Davis and Jane Hilburt-Davis John and Paula Davis Endicott and Nan Davison Geoffrey Dawson Nicole DeHoratius and Dieter Cohrs Sheryl and Dana Demers Robert and Judith Dent Joe DePietro and Carol A. Metcalfe Susan R. Depue Ted Dey and Mary Griffith Chuck and Meg Dinsmore Ms Pauline T Dion Debbie Dodae Martha R. Dodge Nancy L. Dodge Kimberly Douglas Sallie and Ken Dowd Susan and Harold Downey The Dubrowski Family Fred Duffy and Wendy Whittington

Doreen Dun John and Abby Dunlap Jonathan H. Dunsford Joseph R. Duquette Mark Dvorozniak and Kathryn Barber Pamela and Dennis Eagleson Robert and Nancy Earnest David and Judy Eastwood Peter Edwards and Tracy Robinson Fred Egan Joanne Egan Dr. Elizabeth E. Ehrenfeld Martha Ehrenfeld and Carla McKay Tina and David Ehrhardt Erik and Judith Ekholm Kari and Kamal Elias Jaki FIIis Thomas N. Elmer Ellen Emerson and Bruce Kohler Kvle Emerv Ben Emory and Karin Tilberg Dennis Emory Michael and Hanneke Enthoven Gail M. Evans Mrs Rene Evans Jill Feeney Cathy and Alex Felton Charles and Andrea Fiinvandraat Matt and Karen Filler Richard Finlay J. Kirk Fisher T.J. and Shelia Fitzgerald Sonja and Jeffery Florman James and Linda Flynn Martha Fogler and Irwin Gross Elizabeth Forde Sarah Foulger and Russell Hoffman Bill and Wendy Foulke Betsy P. Found Nicholas and Barbara Fowler Northrup and Carole Fowler Patricia Fox Barbara Fraser Gernot Friederich Martha and Frederick Fritz Diane Davis and Peter Frost Jack and Holly Fulmer E. Marianne Gabel and Donald G. Lateiner Robert and Susan Gagosian Garv and Charlene Gaiewski Bruce and Katherine Garren Leigh and Bob Garry Philip and Amy Geier Irene Gerny Sarah Flower Getty Heather Gilbert and Robert Wofchuck Sallv and John Gilbert Ronald and Bonnie Ginger Mary Glaser and Phil Billard Sarah and Jim Gleason Kathy Lyon and Tim Glidden Myles Goldfein Susan and Jeff Goodell Daniel Goodman Jennifer Goodman Jon Goodman Paul S. Goodof Allyson Goodwin and Mark Short Abigail Gordon Annie Grav

Rosemary Ostergren and Richard Gray John Green and Donna Busch Karin Gregory and Don Furman** Rachel E. Grier-Revnolds Margaret E. Griffin The Griffiths-Wennrich Family Dana Gross Joseph and Merna Guttentag Evelyn and Jay Haberland Eric and Sandi Hakanson Marion and Stephen Hall Family Fund Carol and Andrew Hallowell William and Janet Hamblen David and Patricia Hamilton Brian D. Barter and Mary L. Hammond Holly Hammonds and David Sandalow Bill and Jo Haney Mary and Tim Hanley Fileen J Harrison Lynn Harrison and Barbara Hazard Michael and Trish Harrison Catherine Hart Wilder Hart C. Keith and Beverly Hartley Ellen Alderman and William Harwood Samira Hasan and Matthew Redding Bradford and Elizabeth Hastings Ripley and Elizabeth Hastings George G. Haves Dr. Robert H. Hayes Janet Knott Marilyn and Jack Heise Nancy and Michael Henderek Lvnn Jenness and Don Hendrich Madge Henning and Warren Davis Lisette and Robert Henrey Patricia Henry Kurt Kruger Sandra Herndon Rodger and Jillian Herrigel Pam Kush John and Mary Jo Heyl Louise B. Hill Celia Hinrichs and Saul Bloom Art Hohan Skip and Breeze Hobbs Ann and EC Hoffman Jamie Hogan and Marty Braun The Hoitt Family Gwen E. Holloway Jon and Bev Holt Sally Horner Smyser Cynthia and Calvin Hosmer Barbara Howard J. Bentley Howard Chip Howard and Susan Clark Jean M. Howe Richard and Mary Howe Barbara and Harry Howell Lianna Hubbell Lucy Hull and Bart Chapin Og and Nina Hunnewell Lenore M. Imhof Esq. and Kirk J. Mikkelsen Lew and Liz Incze Timothy A. Ingraham Ann and David Ingram Kathy and Brian Inman Orton P. Jackson, Jr. Jamien Jacobs and Gregg Raymond Martin and Joanne Loque

Caroline D. Janover Michael and Chantal Jennings Sarah and Allen Johnson Fric and Debbie Johnson The Scott E. Johnson Family Judith and William Jones Rance and Jagie Jones Shawn Jones** Dr Julia G Kahrl Kay and John Kaiser Al and Suzanne Kalvaitis Peter and Jacalyn Kamenstein Michael H. Kaminski David and Donna Kaplan George and Louella Karthas Denise and Arthur Katsaros Bradley and Colleen Kehler Annabelle C. Kellogg Deb and John Kellstrand Alice and Rusty Kendall Maggie and Joe Keohan Ms. Penny Kerns Satva K. Khalsa Robert and Dawn Kidd John and Patricia Kieft Judith T. Kildow, Ph.D. Murray Kilgour Harold and Christine Kinn Loryn Kipp and Finnley MacDonald Melanie and Deryl Kipp Megan Ryan Kline and Robert Kline Carol S. Knapp David and Margo Knight Jonathan and Cindy Knowles Filen and John Knox Philip and Helen Koch James Kranzfelder Barbara R. Krech John B. Krupko M.D. Norbert K. Lachmann Katie and Doug Lail David W. K. Lam Thomas and Susan Lamia Nancy Lamoreux and Robert Gold Dr. Peter F. and Helen Larsen Scott and Corinne Larson Catherine Latta Estate of Barbara A. LaVoy* Eric Lax and Karen Sulzberger John and Deborah Ledbetter Karen and James Lee Michael P. Lee The Lenhart Family Trust Tom and Lynn Lenhart Janet and Michael Leonard Susan R. Leray Anne F Lew Marlon and Trudy Lewis Richard D. Lewis Robert Lightfoot and Sue Walker The Lindgren-Youngs Holly Lindsay Edward and Pamela Lingel Robert and Judith Linker William Locke Alex Logan and Cama Hagerthy Emmet and Ann Loque Lawrence and Wendy Logue

20 TRANSECT SUMMER 2024 BIGELOW LABORATORY FOR OCEAN SCIENCES 21 Richard and Nancy Long Leigh and Henry Lowe Yain Lu and David Braslau Joanne M. Lunt John Lupton Gayle Lux Will and Patsy Mackenzie Barry MacLean Anita Maldonado Richard and Barbara Maloney Penny Mardoian Suzanne Marinell Sally Marrer and Stephen Langlois Andrew Marsters Nancy and Thomas Marston Grace A. Martin Carolina Martinez Vera Ann Martinovich Eleanor and John Masin Atul Mathur and Monica Hanson Dr. Patricia A. Matrai Dennis Maxwell and Jennifer Zuniga Robert and Christine McCarthy Beverlev B. McCoid Josephina and Matthew McComiskev Mariorie McDonough** Laura McGrath Susan and Aims McGuinness Louise McIlhenny and Hugh Riddleberger John and Jean McIlwain The Honorable John R. McKernan and The Honorable Olympia J. Snowe Peter J. McLaughlin and Jane Kitchel McLaughlin Catherine A. Meisten Karen S. Melican Robert T. Melzer Hamilton and Helen Meserve** Thomas Meury Susan and Daniel Michalopoulos Dimitri and Joyce Michaud Steve and Terri Michaud Sheila Mitchell Carol Molesworth Veronica Mollod Richard and Christina Molt Andrew and Barbara Moore Harold and Deborah Moorefield Daniel Morgenstern and Moriah Moser Donald and Kathryn Morris Larry Morris Jody and Garlan Morse Bambi Jones and Tracy Moskovitz Rena Mosteirin and James Dobson Warren R. Muir, Ph.D. Kathy and Alan Muirhead Cynthia and Chris Murray Francie Murray Dr. Richard Miner and Ms. Corinne Nagy The Nash Family Leonard and Merle Nelson Liz and Harry Nelson

Gail and Connie Norstrom David C. Nutt, Jr. Mary Nutt Karen and Steve O'Bryan Buck O'Connor Monica Halas and Robert O'Connor Karen and Timothy Ocain Harvey J. Oest Gail Ogilvie Catherine and Robert Olney Lisa Olson and Lyman Page Joan and Fred L. Orcutt, Jr. Liz and Victor Otley Carole and Richard Palmer Kathryn and Jonmikel Pardo Carol Kleis and Rex Parker Dr. James L. Parmentier and Dr. Elizabeth Fowler Laurie Patton John and Adrienne Peacock Donald and Hedwig Perry Luke Perrv** Mark and Andrea Peters Kent A. Peterson Leonard and Caroline Peterson Jeff and Sherry Pike L L and Peggy Pinkham Elizabeth and Bruce Plummer Michael and Penelope Pollard Malcolm F. Poole David and Elizabeth Pope David Porter Turner Porter Winslow and Susie Porter Nick Poulton and Barbara Howard Susan Poulton Ms. Adele Pressman Bonita Preston Susan and Derek Price Flavio Protasio Ribeiro Charles and Barbara Putnam George and Kathy Putnam Carrie and Mark Pykett Siti Quaintance Shawn and Alicia Raymond Ralph Record² Alan G. Redden Robert and Rimar Reed Janet W. Reit Linda F. Renshaw Kathleen and John Renv Marianne C. Reynolds Christopher Rice Duncan and Elizabeth Richardson Gail N. Richter Joyce and James Richter Donald and Susan Riechel Joy Riemann Peter and Mary Ripley

Kate Ritchie

Ms. Lizz Roos

Heather Rorer

Josh Rosenblati

Robert and Anne Ritchie

Marjorie and Lloyd Roberts

Susan and Bruce Rockwood

Donald and Constance Rose

Pat Roberts and Mike Rosenblatt**

Howard and Mary Rosenfield Chris and Kem Roth Robert Roth Dr. Michael and Flizabeth Rowan Emery May Norweb Royall James and Susan Russo Mary R. Saltonstall and John K. Hanson Doug H. Sargent Paula and David Sargent Steve Saudek Susan Saudek Elizabeth Schaffner Jennifer and Daniel Schildge Marc V. Schnur Kimberly and Taylor Schollmaier Jean H. Schork Danhne and Peter Schwah Robert and Lucille Scribner Robert and Stella Mae Seamans Laurel M. Seese Kenneth and Judy Segal Alice Senko Susan and Joe Seymour Robert Shalit Dr. Joanne M. Sharpe, Ph.D. George and Isabel Shattuck Harold and Barbara Shaw Bob and Susan Slattery Gregory Sheldon Arthur Shevchenko Carrie and Douglas Siblia Lelan F. Sillin, MD, MS(Ed) Patricia and Eric Simonson Shirley and Albert Sirois Meg and Carl Skidmore Clifford L. Slayman, Jr. Cary Slocum and Glenn Montgomery Adam Smart Dr. Andrew Smith and Dr. Carol Mansfield David and Diane Smith Dawna Y. Smith Jane Smith and Byron Borst Joanne Smith Rhonda M. Smith Todd and Ondine Sniffin Joseph and Susan Spagnola Lynn and Kenneth Sparkes Lee Spence Anne R. Spencer William W. Sprague, Sr. Brittany J. St. Sauveur Donald and Ingrid Stanley James and Marilyn Steane Judith K. Stein Ned Steinberger and Denise Soucy MD Jann and John Sterling Doris Stockly

Henry and Barbara Stoebenau

Judy Stone and Mark Skinner

George and Holly Stone

Sarah Roberts Strouss

Bob and Kari Suva

Andrew and Alice Sullivan

Eleanor and John Sullivan

Peter and Kathryn Sullivan

Susan R. Strong

David and Paula Swetland James Tan Paul and Susan Taylor Paul and Julie Tenan Frank and Monica Tew Cvnthia Thebaud Sally Thebaud Daniel H. Thompson Lee and Lynn Thompson Amy and Michael Thornton Erik and Carin Thyssen Ivv and Ronald Timpe Bruce and Nancy Tindal Tyler and Marcia Tingley Dr. Magdalena T. Tosteson** Ruth Townsend Diana and Gordon Tracz Franz Treidler Kendra and Ernest True Dick Tucker and Pat Smith Richard and Edith Tucker Paul and Hedy Tukey Mark and Deborah Tuller Katharine Turpie Caroline and Daniel Tyson Charles J. Utter Teresa Valdepenas Kristin and Warren Valdmanis Zoe Veasev Mrs. Frederick M. Viles Thomas and Elizabeth Volpe Mary A. Voskian Emily V. Wade Pat Wadsworth Cindy and Joe Walden Anna Waldman and Andrew Marsh Aaron L. Warren Susan and Steve Weems Jessen Wehrwein Judith Wells Warner and James Warner David and Marilyn Wenner Susan and Bruce Wheltle Flizabeth I White William F. Whitman Robin and Wallace Whitney Edward and Kathleen Wiggin Sarah I Wilcox Katharine Wilder Matt Wilkinson Jodie and Bruce Willard Tim Williams Dana Wilson Ellen Wilson Scott and Kimberly Winter Timothy and Anne Wissler Christine Wolfe and Michael Perry Gordon Wolfe Bruce Wood Carolyn and Jeff Woods** Leslie Woods Ms. Susan W. Wren Kathleen Wright and Jeff Eilenberg Martha and Peter Wright Billie and Alec Wyeth Jen Yahr and Terry Mixter Dr. Clarice M. Yentsch Philip Yip Charles and Andrea Zigelman

Robert and Ruth Zollinger

FOUNDATIONS

Anonymous The Harold Alfond Foundation American Endowment Foundation The American Gift Fund The Associated Ayco Charitable Foundation Bangor Savings Bank Foundation Bank of America Charitable Gift Fund Benevity Community Impact Fund The Blackbaud Giving Fund

BNY Mellon Charitable Gift Fund The Boston Foundation Bromark Family Foundation The Builders Initiative Margaret E. Burnham

Charitable Trust Cabbadetus Foundation The Chicago Community Foundation Combined Jewish Pilanthropies

Maine Community Foundation Mainstream Fund The Comer Foundation Fund

The Shelby Cullom Davis Charitable Fund, Inc. The Dobson Foundation, Inc. Enthoven Foundation Inc. Fidelity Charitable Gift Fund Sylvester and Stanhope Give Lively Greater Worcester Community Foundation The Randall & Mary Hack Harvard University Horizon Foundation, Inc. ImpactAssets Indian Paintbrush Foundation J.P. Morgan Charitable Giving Fund

Libra Foundation

The Manton Foundation Marr-Anderson Family Foundation Messler Family Foundation Morgan Stanley Global Impact Funding Trust, Inc. Morton-Kelly Charitable Trust Network for Good New Hampshire Charitable The New York Community Trust Newcastle Foundation Norweb Foundation The Pasculano Foundation William Procter Scientific Innovation Fund Raymond James Charitable Charles L. Read Foundation Renaissance Charitable Foundation Reny Charitable Foundation Roaring Brook Family Foundation Roederer Trust for Science

The Rorer Foundation Inc Adelard A. and Valeda Lea Roy Foundation Schacknow Family Foundation, Inc. Schwah Charitable Fund Sibley-Saltonstall Charitable Foundation Simons Foundation The Snider Foundation RJM Stein Family Foundation Sterling Donor-Advised Fund Ann H. Symington Foundation T. Rowe Price Charitable A.R. and Marylouise Tandy Foundation The Triton Foundation U.S. Charitable Gift Trust Vanguard Charitable The G. Unger Vetlesen Foundation Palmer Walbridge Foundation Rodney L. White Foundation Wilson Wilde Family Foundation

GIFTS IN HONOR OF

Shea Abbott from Kelly Bushy William P Adams from Howard Adams

Dr. Barney Balch from Sandy and Honor Sage, Dr. Andrew Smith and Dr. Carol Mansfield. and Paul and Julie Tenan

Rvan Bassett from Leslie Woods Dr. Deborah A. Bronk from Allvson Goodwin

and Mark Short Bill and Barbara Burgess from Joshua

and Anita Rekenstein Jill Carrick

from Anne E. Lew Chris Flower from Sarah Flower Getty

William Going from Bud Going and Kelly Adams

Deborah Hicks from Laurie Patton Randall and Kim Jeffery from Frank and Monica Tew

Abby Jones from Larry Morris Eileen Manella

from Anne E. Lew

Dr. Paty Matrai from Dr. Andrew Smith and Dr. Carol Mansfield

Jane's Trust Foundation

Jonathan D. Krist Foundation

Emma Nickerson's grandfather from Beth Ann and Mark Nickerson

Dr. Beth Orcutt from Kristina Gjerde and Adam de Sola Pool and

Joan and Fred L. Orcutt, Jr. Steven Profaizer from Springtide Studio

Dr. Doug Rasher from Bruce and Linda Rasher Rimar Reed

from Sarah Foulger and Russell Hoffman

Jacob P. Richards from David and Diane Smith Shane Savage

from Susan and Bob Corbin Dr. Ben Twining

from Kathy Lyon and Tim Glidden The Whales

from Satya K. Khalsa David Whitt

from Dan Bookham and Jessie Davis

Dana Wilson from Springtide Studio

Sara Woodruff from Susan and Bob Corbin Sadie Woodruff from Sandra Herndon

GIFTS IN MEMORY OF

Elaine Bennett from Jim Bennett Priscilla Hayes from Maggie and Joe Keohan Maureen Keller from Gordon Wolfe

Dick Morrell from Sandy and Honor Sage

Jack Ritchie from Kate Ritchie

Cameron Roletter from Michael H. Kaminski and Linda F. Renshaw

Judith Sandick from David C. Nutt, Jr. Robert A. Sheldon from Dr. Joanne M. Sharpe, Ph.D. Graham Shimmield

from the Estate of Donna Lee Chenev* and Darlene Trew Crist

Wickham Skinner from Mainstream Fund of Maine Community Foundation

Carolyn W. Slayman from Clifford L. Slayman, Jr.

D. Reid Weedon, Jr. from Estelle Weedon

Charlie Yentsch from Marlon and Trudy Lewis

CORPORATE Abbott Laboratories

and Medicine

Foundation

Allen Insurance and Financial AmazonSmile Foundation Block Island Maritime Funding Boeing Company Bristol-Myers Squibb Matching Gift Program Carrier Global Corporation Consigli Construction Co., Inc. CVS Health

First Federal Savings & Loan First National Bank Gorham Savings Bank

Greystone Hannaford Supermarket

Intel Foundation Iron Horse Law Firm, LLC Johnson & Johnson Matching Gifts Program Knickerbocker Group, Inc. Legacy Properties Sotheby's International Realty Maine Boats, Homes & Harbors Microsoft Rewards / Give With Bing Ocean Point Colony Trust Springtide Studio Stage Neck Inn Tindal & Callahan Real Estate **VWR** Scientific XL Automation Soutions

H.M. Payson

WAYS TO GIVE

Would you like to help make our ocean discoveries possible? We offer several easy ways to make your fully tax-deductible donation.

BY PHONE Call Bigelow Laboratory's Advancement Team to make a credit card gift over the phone at 207-315-2567 x106

ONLINE Donate to Bigelow Laboratory via credit card using our secure online form at bigelow.org/support

BY MAIL Send checks to Bigelow Laboratory for Ocean Sciences, 60 Bigelow Drive, East Boothbay, ME 04544

David and Ellv Newbower

Ronald and Donna Newbower

Beth Ann and Mark Nickerson

Neil and Margaret Newton

Max Nihert





50

As we begin our 50th anniversary celebrations this summer, we'll spend our Café Sci series of talks looking back at key innovations we've advanced — and ahead to what they will enable us to accomplish over the next 50 years!

Register online now to join us at <u>The Opera House</u> at <u>Boothbay Harbor</u> for these in-person-only events.

JULY 16

Nimble Science

Fueling Discovery with Independence and Ingenuity

Dr. Barney Balch

JULY 30

Single Cell Genomics

Understanding the Ocean's Potential, One Cell at a Time Dr. Ramunas Stepanauskas

JULY 23

Flow Cytometry

Revealing the Microscopic Wonders in a Drop of Seawater Dr. Nicole Poulton

AUGUST 6

Satellite Oceanography

Unlocking Insights
by Analyzing the Big Picture
Dr. Catherine Mitchell

SPACE IS LIMITED! REGISTER TODAY AT bigelow.org/cafesci
TUESDAYS AT 5 P.M. | JULY 16 - AUGUST 6

HMPayson

24 TRANSECT SUMMER 2024 Photo: Nick Record



60 Bigelow Drive | East Boothbay, ME 04544 USA

